70-9159





Dissecting linear LED lighting from a connector standpoint looks very simple from far away, but up close there is no magical solution. Even though there have been new connectors developed in recent years specifically for this application, the specific requirements in challenging new designs continue to push for something better, different and more cost competitive. AVX has been one of the companies developing new connector systems for this specific application. The 2-Piece 9159 series offers the smallest profile while still supporting full 5 Amp capability. The 1-Piece version offers the best cost advantage for a connectorized solution, yet has limitations in LED pitch densities.

AVX's latest approach is to not even have a connector! LED's run down the center of the board looking to minimize pitch densities to maximize light output. Connectors interrupt this requirement at each Board-to-Board interface. By design and construction, providing a single contact connector is not economical. However, removing the cost of the connector without removing the functionality provides both a technical and cost effective solution. By removing the insulator and allowing contacts to be placed individually, the PCB can be designed with the LED's in the center of the PCB and the contacts on the outer edges. This optimizes the design for functionality and assembly at the best cost possible. More specifically, the contacts are packaged in T&R for automatic placement, absorb significant x and y assembly tolerances and provide a reliable gold-to-gold active contact interface. Application notes are available to outline all of the contact configurations to support both BTB and WTB applications.

APPLICATIONS

- Linear LED strip lighting
- Commercial/Industrial co-planar or extended card applications
- Reference Product Specification 201-01-149

FEATURES AND BENEFITS

- Gold plated horizontal contact system maximizes lateral PCB alignment and mating tolerances with a proven 2-pc connector solution
- Contact height has been minimized to 1.2mm above the PCB to prevent any shadowing effect
- Contacts can be individually spaced to support any voltage rating with a full 5 Amp current rating
- Individual contacts can support BTB and WTB applications

ELECTRICAL

- Current Rating: 5.0 Amps
- Voltage Rating: UL 300V
 Based on placement distance

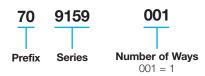
ENVIRONMENTAL

Operating Temperature:
 -40°C to +125°C

MECHANICAL

- Contact Material: Copper Alloy
- Plug Plating: Gold in mating area, tin on tails
- · Socket Contact; Gold all over
- Durability 5 Cycles

HOW TO ORDER



Contact Description
401 = Plug - SMT
402 = Socket - SMT
411 = Plug - SMT - Locking

Packaging Options
006 = Gold in Contact Area

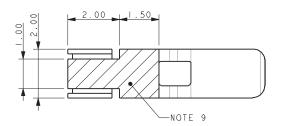


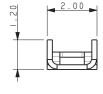
Certification: UL File #E90723

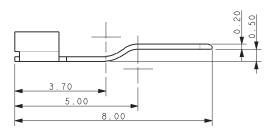


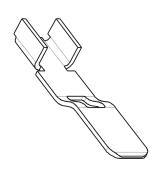


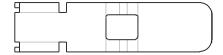
70-9159-001-401-006

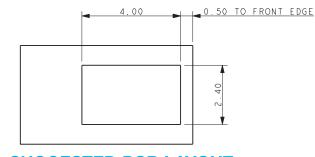













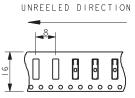
SUGGESTED PCB LAYOUT

NOTES:

- 1. 9159 SINGLE CONTACT, SMT MOUNT, PLUG CONTACT.
- 2. TO MATE WITH 70-9159-001-402-006 SOCKET CONTACT, REFER TO PAGE 67.
- 3. TYPICAL APPLICATIONS SEE PAGES 69 AND 70.
- 4. FOR FURTHER INFORMATION REFER TO SPECIFICATION 201-01-148 AND APPLICATION NOTES 201-01-149.
- 5. COPPER ALLOY, NICKEL UNDERCOAT, GOLD IN CONTACT AREA. TIN ON SOLDER TAIL.
- 6. GENERAL TOLERANCE ±0.20 UNLESS SPECIFIED.
- 7. PACKAGING IN TAPE AND REEL, QUANTITY PER REEL 4500.
- 8. UL REFERENCE E90723 (US AND CANADA).
- 9. AREA AVAILABLE FOR PICK AND PLACE.

PACKING DETAILS



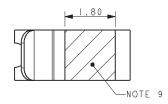


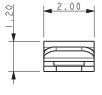
QUANTITY PER REEL 4500

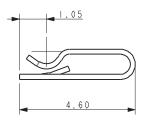


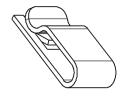


70-9159-001-402-006

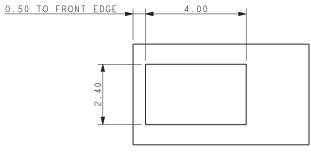













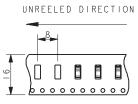
SUGGESTED PCB LAYOUT

NOTES:

- 1. 9159 SINGLE CONTACT, SMT MOUNT, SOCKET CONTACT.
- TO MATE WITH 70-9159-001-401-006 PLUG CONTACT, REFER TO PAGE 66 AND LOCAKING PLUG CONTACT 70-9159-001-411-006 PAGE 68.
- 3. TYPICAL APPLICATIONS SEE PAGES 69 AND 70.
- FOR FURTHER INFORMATION REFER TO SPECIFICATION 201-01-148 AND APPLICATION NOTES 201-01-149.
- 5. COPPER ALLOY, NICKEL UNDERCOAT, GOLD PLATED.
- 6. GENERAL TOLERANCE ±0.20 UNLESS SPECIFIED.
- 7. PACKAGING IN TAPE AND REEL, QUANTITY PER REEL 4500.
- 8. UL REFERENCE E90723 (US AND CANADA).
- 9. AREA AVAILABLE FOR PICK AND PLACE.

PACKING DETAILS



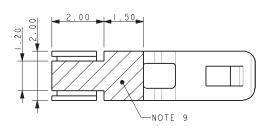


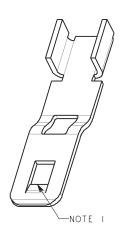
QUANTITY PER REEL 4500

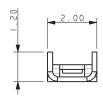
70-9159

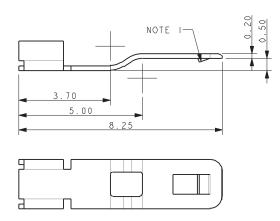


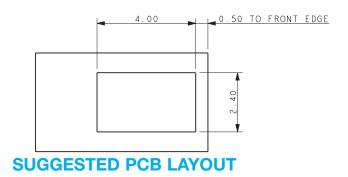
70-9159-001-411-006 LOCKING PLUG CONTACT










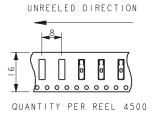


NOTEC:

- 1. 9159 SINGLE CONTACT, SMT MOUNT, PLUG CONTACT. LOCKING FEATURE WILL ASSIST IN MAINTAINING THE POSITION.
- 2. TO MATE WITH 70-9159-001-402-006 SOCKET CONTACT, REFER TO PAGE 67.
- 3. TYPICAL APPLICATIONS SEE PAGES 69 AND 70.
- 4. FOR FURTHER INFORMATION REFER TO SPECIFICATION 201-01-148 AND APPLICATION NOTES 201-01-149.
- 5. COPPER ALLOY, NICKEL UNDERCOAT, GOLD IN CONTACT AREA. TIN ON SOLDER TAIL.
- 6. GENERAL TOLERANCE ±0.20 UNLESS SPECIFIED.
- 7. PACKAGING IN TAPE AND REEL, QUANTITY PER REEL 4500.
- 8. THIS VERSION OF CONTACT IS NOT CURRENTLY UL APPROVED.
- 9. AREA AVAILABLE FOR PICK AND PLACE.

PACKING DETAILS





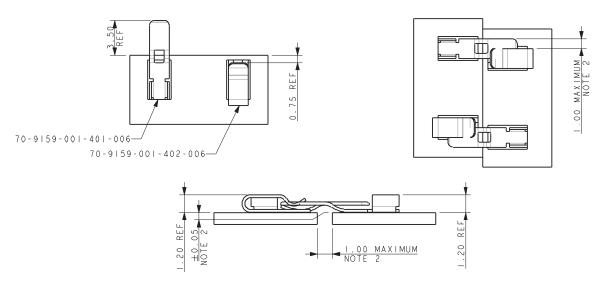
70-9159



70-9159-001-4XX-006 - CONTACT SOLDER TOLERANCE

STANDARD CONTACT

70-9159-001-401-006 Plus 70-9159-001-402-006

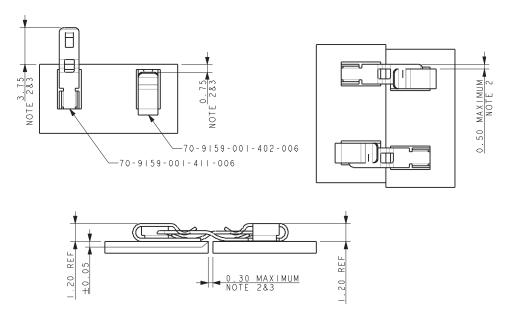


NOTES:

- 1. SIMPLE BOARD TO BOARD ASSEMBLY.
- 2. CONTACTS (70-9159-001-401-006) WILL COPE WITH A GAP BETWEEN BOARDS UP TO 1.00MM AND/OR A SIDEWAY MISALIGNMENT OF UP TO 1.00MM WITHOUT LOSS OF PERFORMANCE. VERTICAL MISALIGNMENT MUST HOWEVER BE KEPT TO WITHIN ±0.05.

LOCKING CONTACT

70-9159-001-411-006 Plus 70-9159-001-402-006



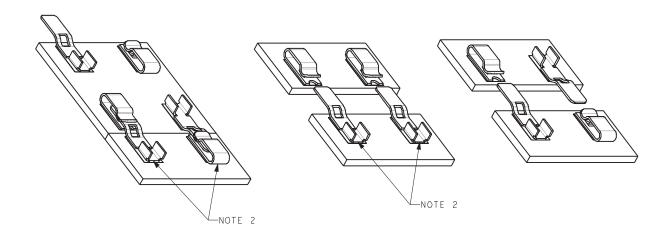
NOTES:

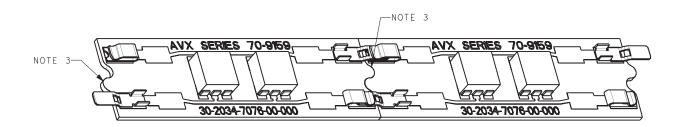
- 1. LOCKING BOARD TO BOARD ASSEMBLY.
- 2. CONTACT LOCKING (70-9159-001-411-006) WILL COPE WITH A GAP BETWEEN BOARDS UP TO 0.30MM WITH THE CONTACTS SOLDERED IN POSITIONS SHOWN THE SIDEWAYS MISALIGNMENT CAN BE UP TO 0.50MM WITHOUT LOSS OF PERFORMANCE. VERTICAL MISALIGNMENT MUST HOWEVER BE KEPT TO WITHIN ±0.05.
- 3. IF FOR EXAMPLE THE CONTACT PORTIONS ARE CHANGED TO 3.60MM AND 0.90MM RESPECTIVELY.

70-9159



70-9159-001-40X-006 BOARD TO BOARD ASSEMBLY





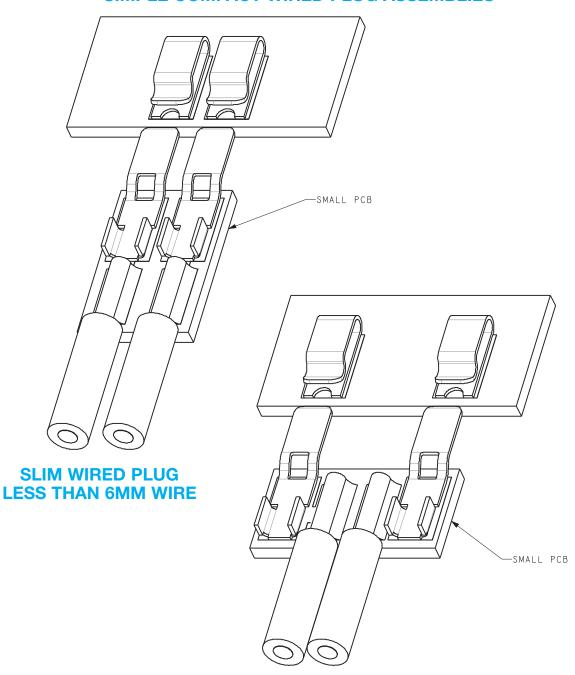
NOTES:

- 1. SIMPLE BOARD TO BOARD LINK.
- 2. ALL MATING COMBINATIONS PERMISSIBLE. FOR EXAMPLE BY USING ONE PLUG AND ONE SOCKET CONTACT THE BOARD ENDS ARE REVEALABLE.
- 3. FEATURES CAN BE ADDED TO BOARD ENDS TO RESIST SIDEWAYS MOVEMENT.

70-9159



70-9159-001-40X-006 SIMPLE COMPACT WIRED PLUG ASSEMBLIES



SHORT WIRED PLUG LESS THAN 5MM DEEP

NOTES:

- 1. SIMPLE BUILT UP ASSEMBLY
- 2. CONTACTS CAN BE USED WITH A SUITABLE PCB DESIGN FOR CUSTOMER BUILT SMALL CABLE ASSEMBLIES.
- 3. TWO WAY PLUG CONNECTIONS SHOWN BUT ANY COMBINATION POSSIBLE.



ооо «ниокрсистемс» - это оперативные поставки широкого спектра электронных компонентов отечественного и импортного производства напрямую от производителей и с крупнейших мировых складов. Реализуемая нашей компанией продукция насчитывает более полумиллиона наименований.

Благодаря этому наша компания предлагает к поставке практически не ограниченный ассортимент компонентов как оптовыми, мелкооптовыми партиями, так и в розницу.

Благодаря развитой сети поставщиков, помогаем в поиске и приобретении экзотичных или снятых с производства компонентов.

Наша компания это:

• Гарантия качества поставляемой продукции

Телефон: 8 (495) 268-14-82

Email: n@nsistems.ru

ИНН: 7735154786 ОГРН: 1167746717709

- Широкий ассортимент
- Минимальные сроки поставок
- Техническая поддержка
- Подбор комплектации
- Индивидуальный подход
- Гибкое ценообразование
- Работаем по 275 Ф3